

	_	_	_	_
DA		~~	_	
		_		



I.P. to condenser bypass valve 1-5765

- Inlet: DN 30" ANSI 900 BW - Outlet: DN 60" ANSI 300 BW - Port : 443 mm

Body material: SA182 F91 / SA182 F22

Desuperheater: Parcol LVM 3-4122

PRESSURE REDUCING AND DESUPERHEATING STATIONS 1-5700 SERIES

DESCRIPTION

Parcol 1-5700 Pressure Reducing and Desuperheating stations (PRDS) represent the most universal and compact solution for pressure reduction and desuperheating of turbine by-pass lines, discharging both to intermediate or low pressure sections of power stations.

The spherical body shape design, together with the high quality of construction materials, allow a more uniform wall

thickness than the conventional ones, fabricated by welding bodies, reducing P/T fatigue effects and improving welded joints quality.

All Parcol desuperheating stations are checked according to TRD 301 methodology and are suitable for not less than 2000 cold startup and 10000 hot startup cycles.

The pressure reduction is mainly achieved through two stages: the first stage has the function to adjust

the flow rate by means of a drilled cage trim, the second stage, designed with fixed throttling section, has the double function to generate a backpressure on the first stage by reducing fluid velocity and generated sound pressure level, and to convey the steam towards the injection chamber, at speed and distribution suitable to optimize

desuperheating process.

The second stage has also an absorbing function, acting as silencer towards the noise generated by the first stage. Such a function is remarkable in multi-cage figures, where the clearance between silencers is optimized to reduce noise frequencies between 1kHz to 4kHz, or when a Limiphon disk stack is installed as a silencer.

the

The desuperheating section, pu immediately downstream the second stage, consists of the injection chamber complete with injection nozzles or a different Parcol desuperheater, to be selected according to operation conditions,

plant lay-out and required process turn-down.

The downstream water injection allows to preserve valve trim and main body from thermal shock phenomena, while the desuperheating efficiency is warranted by the downstream steam velocity profile produced by the silencer design.

Metallic pressure seal warrant high reliability with most severe working conditions.


Balanced plug with pilot allows a perfect valve seal in closed position by minimizing friction forces during regulation.

Micro drilled free expanding cage reduces generated valve noise and acts as strain protecting seat sealing surface from damages.

Heating connection allows to reduce thermal stresses on valve body when quick opening is request on high temperature service applications.

Proprietary seat design allows to minimize thermal expansions effects on body connection.

The free expanding design silencer is optimized to reduce more critical acoustical frequencies by minimizing downstream transmitted noise.



spraying nozzles placed

immediately downstream valve silencer allow to maximize desuperheating efficiency.

APPLICATIONS

Parcol 1-5700 are the best solution for steam conditioning, combining high performance flow control with high efficient integrated steam desuperheating.

The most significant applications are turbine by-pass without practical pressure, temperature and flow rate limitations.

The high experienced trim materials allow to minimize wear effects also for continuous services requiring minimum maintenance.

A wide range of Parcol desuperheaters can be installed allowing a proper steam conditioning also with high water to steam flow rates and high turndown ratio.

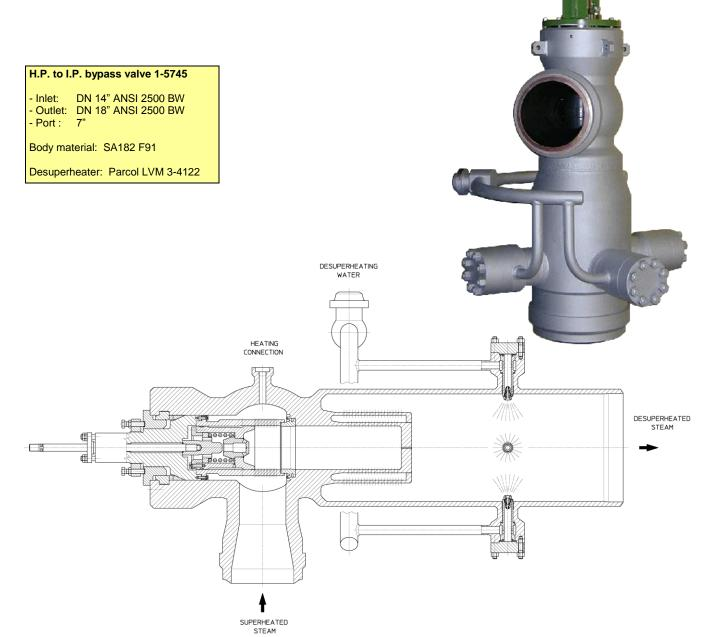
Thanks to the wide range of silencer solutions (including Limiphon disk stack silencer), any reasonably noise level requirement can be satisfied.

For continuous service with high water to steam temperature differential the injection chamber can be provided with built in protective lining to avoid piping damages. See Parcol Bulletin 1-XI for further details.

Parcol 1-5700 are particularly appreciated when straight line pipe layout is not allowed.

Standard actuator is single effect spring return pneumatic diaphragm type equipped with positioner and other accessories for quick or emergency actuation.

Piston hydraulic or electric actuators can be supplied on request.



DESIGN FEATURES

Body

 manufactured from fully machined forgings with welded inlet connection and integral downstream injection chamber;

- available: sizes according to service conditions;
- ratings: up to ANSI 2500 (up to ANSI 4500 on request).

Bonnet

- up to ANSI 600: flanged bonnet;
- over ANSI 600; pressure seal.

Trim

- cage-guided balanced plug with pilot;
- first pressure reduction stage is performed by a specially drilled cage;
- seat ring is welded to the body through an easily removable tension free lip-seal;
- quick change seat ring is available on request as special construction.

Silencer

- two different designs are available:
 - 1 to 3 stages diffuser;
 - LIMIPHON silencer.
- the silencer is usually welded to valve body, however, when quick change seat ring is provided, the silencer is clamped between body and seat and can be removed through the bonnet cavity.

Materials of construction

- body and bonnet are usually made of carbon steel and CrMo alloy steels according to line class;
- trim parts are usually made of nitrided or stellited F6NM alloy steel;
- silencer is normally made of CrMo alloy steel, while LIMIPHON stack is normally made of AISI 430 or 12Cr special stainless steel for temperature above 400°C.

Leakage class (according to IEC 60534-4)

up to class V both for balanced and unbalanced plug.

Packing

 Parcol GRF pure graphite packing specially designed for control application is supplied.

Parcol GRF packing provides bi-directional tightness and it is therefore suitable also when vacuum seal is required.

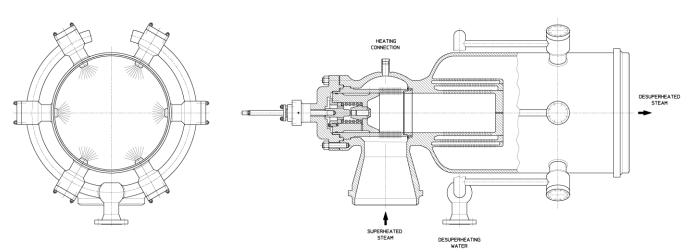
I.P. to condenser bypass valve 1-5745


- Inlet: DN 24" ANSI 600 BW - Outlet: DN 48" ANSI 300 BW

- Port: 14'

Body material: SA182 F91 / SA182 F22

Desuperheater: Parcol LVM 3-4122



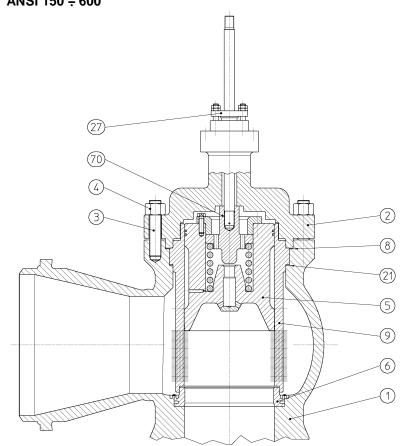


PARCOL

OPTIONS NUMBERING SYSTEM QS Quick change Seat 1 - 5 7 X X QL Quick change Seat and Limiphon silencer (1-5760 only) **DESUPERHEATER TYPE** 0 undefined L.P. to Condenser bypass valve 1-5744 DN 14" ANSI 150 BW DN 18" ANSI 150 BW LFP 3-4511 3 - Outlet: fixed area nozzle - Port : 10" Body material: SA105 Desuperheater: Parcol LVP 3-4112 LVP 3-4111 variable area nozzle LVM 3-4121 5 multiple nozzle Spraysat 1-4442 6 multi nozzles SprayRing 1-4443 7 multi nozzles ring LVPA 3-4111 8 variable area steam atomized nozzle LVMA 3-4121 variable area steam atomized multi nozzles **DOWNSTREAM SILENCER TYPE** 0 undefined 1 without silencer disk or drilled basket type DESUPERHEATING WATER 6 Limiphon disk stack DESUPERHEATED STEAM

SECTIONAL DRAWINGS

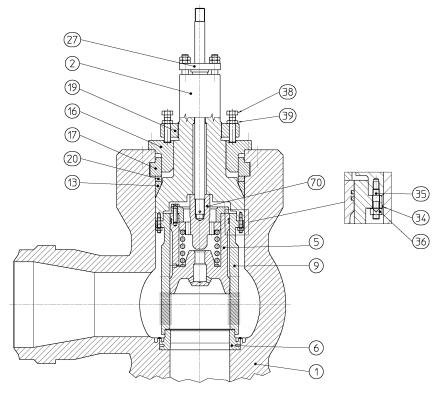
Flanged Body – Bonnet connection ANSI 150 ÷ 600



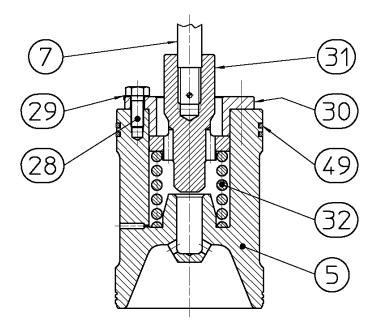
ITEM	PART NAME
1	BODY
2	BONNET
3	STUD
4	NUT
5	PLUG
6	SEAT
8	GASKET
9	CAGE
21	GASKET
27	PACKING BOX

Pressure Seal – Bonnet connection ANSI 900 ÷ 2500

ITEM	PART NAME
1	BODY
2	BONNET
5	PLUG
6	SEAT
9	CAGE
13	SEAL RING
16	FLANGE
17	RETAINING RING
19	RING NUT
20	SPACER
27	PACKING BOX
34	STOP RING
35	STUD
36	NUT
38	SCREW
39	NUT



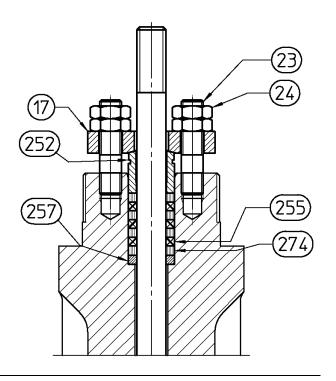
Balanced Plug with Pilot ANSI 150 ÷ 2500



ITEM	PART NAME
5	PLUG
7	STEM
28	SCREW
29	STOP RING
30	FLANGE
31	PILOT
32	SPRING
49	SEAL RING

GRF – Pure Flexible Graphite Packing Ratings: ANSI 150 ÷ 2500

ITEM	PART NAME
17	PACKING FLANGE
23	STUD
24	NUT
252	PACKING FOLLOWER
255	PACKING RING
257	END RING
274	INTERMEDIATE RING



Spare parts

ITEM	PART NAME	STARTUP (1)	STRATEGIC (2)
8	GASKET	X	X
13	SEAL RING	X	X
21	GASKET	X	X
50 (5+28+29+30+32+49)	PLUG ASSEMBLY		Χ
70 (7+31)	STEM+PILOT ASSEMBLY		X
255	PACKING RING	X	
274	INTERMEDIATE RING	X	

commissioning and start-up suggested spare parts

two years suggested spare parts

MATERIALS OF CONSTRUCTION

		Basic Class / Temperature range				
ITEM	PART NAME	A (-29 / +427 °C)	D (-29 / +566 °C)	V (-29 / +593°C)		
1	BODY	SA 105 / SA 350 LF2 ⁽¹⁾	SA182 F22 Cl.3	0.4.400 F0.4		
2	BONNET	SA 105 / SA 350 LF2 \ /		SA 182 F91		
3	STUD	SA 193 B7 SA 479 XM-19				
4	NUT	SA 194 Gr.4	SA 19	4 Gr.8		
5	PLUG	SA 1	82 F6NM Nitrided			
6	SEAT	A182 F6NM + S	eat Joint CoCr-A Ha	ard Facing		
8	GASKET	AISI	321+GRAPHITE			
9	CAGE	A 35	1 CA6NM Nitrided			
12	PIN		A 479 316			
13	SEAL RING		A 479 316			
14	GASKET	AISI	321+GRAPHITE			
15	ADAPTER	SA 105 / SA 350 LF2 SA182 F22 Cl.3 SA 182 F9				
16	FLANGE	SA182 F22 Cl.3				
17	RETAINING RING	A 182 F91 Nitrided				
19	RING NUT	A 182 F6NM Nitrided				
20	SPACER	A 182 F91				
21	GASKET	AISI 321+GRAPHITE				
25	PLATE		A 479 304			
26	SCREW	A2-	-70 EN ISO 3506			
27	PACKING	SEE PA	CKING SUB-CLAS	S		
28	SCREW	A2-	70 EN ISO 3506			
29	STOP WASHER		9 304 ANNEALED			
30	FLANGE	A182 F6NM	HARDENED 240-3	00 HB		
32	SPRING		ONEL X-750 T.T.T.			
34	STOP WASHER	A 479 304 ANNEALED				
35	STUD	B16 for T ≤	575 °C - XM19 > 57	75 °C		
36	NUT	SA 194 Gr.8				
38	SCREW	A2-70 EN ISO 3506				
39	NUT	SA 194 Gr.8				
49	SEAL	A182 F6NM HARDENED 240-300 HB				
70	STEM + PILOT ASSEMBLY	A 276 XM1	9 + A 182 F6NM Nit	rided		

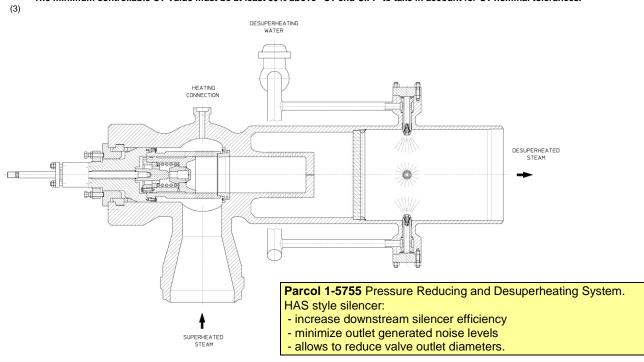
ITEM	PART NAME	MATERIAL
17	PACKING FLANGE	AISI 316
23	STUD	AISI 304
24	NUT	AISI 304
252	PACKING FOLLOWER	AISI 316
255	PACKING RING	Flexible Graphite
257	END RING	AISI 316
274	INTERMEDIATE RING	Pure Graphite

only for flanged body-bonnet connection

C_{V} Tables

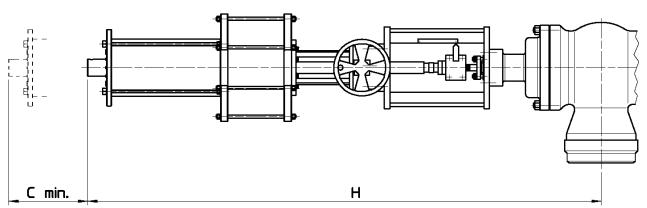
•				Max valve Cv with silencer - gpm					
Р	ort	Cv end C.F. ⁽²⁾	C.F. end	Line	ear Characte	aracteristic Modified Linear Character		racteristic	
inc.	mm	gpm	%	1 stage	2 stages	3 stages	1 stage	2 stages	3 stages
2"	65.5	0.86	33	78	100	105	70	85	88
3"	83.5	1.3	29	145	170	175	130	145	150
4"	95.5	1.9	32	175	195	205	160	170	180
5"	112.5	2.5	25	260	280	300	235	250	260
6"	127.5	3.3	21	355	390	410	330	355	370
7"	146.5	4.2	24	450	455	485	400	405	425
8"	162.5	5	22	570	575	605	525	530	555
9"	186.5	6.4	24	720	705	715	645	635	640
9	100.5	6.4	19	780	765	780	725	710	720
10"	246 F	8.5	20	1 000	960	1 000	905	875	915
10	216.5	8.5	15	1 100	1 050	1 150	1 050	1 000	1 050
12"	NI 0445	10	21	1 200	1 150	1 150	1 100	1 050	1 050
12	244.5	10	16	1 400	1 300	1 300	1 300	1 200	1 250
13"	266.5	13	17	1 600	1 400	1 400	1 450	1 300	1 300
13	200.5	13	11	1 800	1 500	1 550	1 700	1 450	1 500
14"	294.5	15	18	1 950	1 650	1 650	1 800	1 550	1 500
14	294.5	15	12	2 250	1 850	1 800	2 150	1 750	1 700
15"	324.5	18	15	2 400	1 950	1 900	2 250	1 850	1 850
15	324.5	18	11	2 650	2 050	2 050	2 500	2 000	1 950
16"	344.5	20	17	2 700	2 150	2 050	2 450	2 000	1 950
10	344.5	20	12	2 950	2 250	2 200	2 800	2 200	2 100
17"	204.5	23	14	3 100	2 500	2 400	2 900	2 400	2 300
17"	364.5	23	10	3 300	2 600	2 450	3 200	2 550	2 400
18"	390.5	25	11	3 800	2 900	2 700	3 600	2 800	2 650
19"	416.5	29	11	4 250	3 250	3 000	4 050	3 200	2 950
20"	443.5	33	11	4 750	3 650	3 300	4 500	3 550	3 200
22"	484.0	39	11	5 550	4 200	3 750	5 200	4 050	3 650
24"	524.5	46	11	6 400	4 800	4 400	5 900	4 600	4 250

(2) The minimum controllable Cv Value must be at least 30% above "Cv end C.F." to take in account for Cv nominal tolerances.

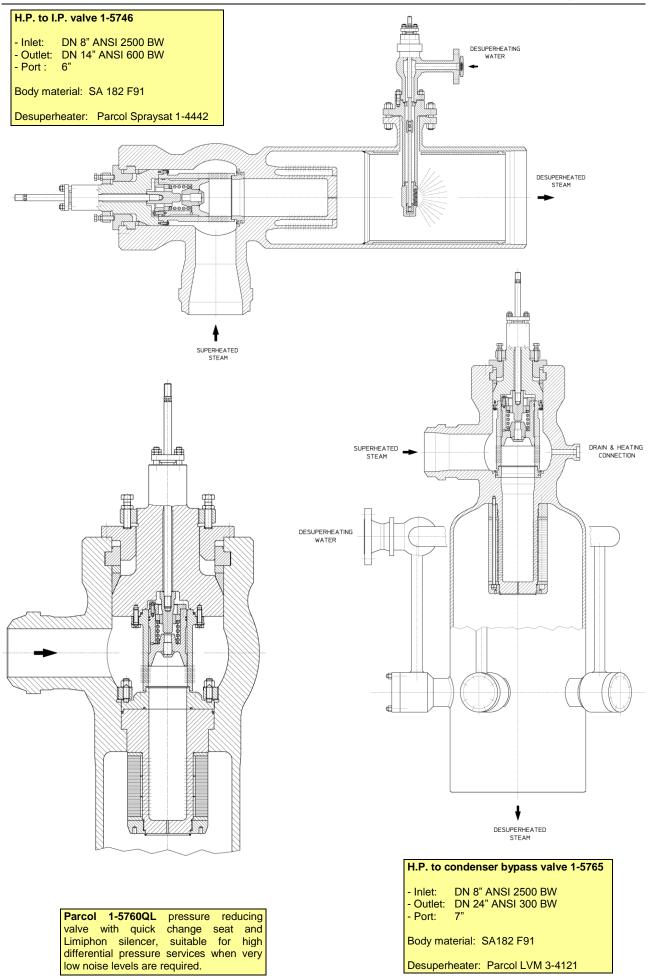


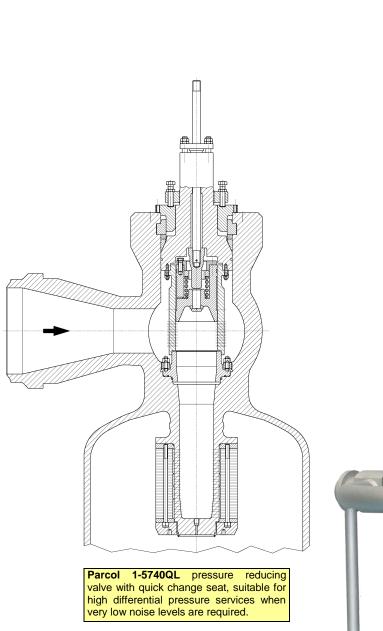


Parcol single effect diaphragm **pneumatic actuator 1-X-252 D63** equipped with hydraulic manual operator, with speed regulating additional function.



Double effect spring return pneumatic cylinder actuator (port 15" and over)







Parcol 1-5745 designed for by-pass service in hypercritical boiler power plant with upstream steam temperature 612°C and upstream pressure 75 bar.

- Inlet: DN 14" ANSI 1500 BW - Outlet: DN 28" ANSI 300 BW

- Port: 9

Body material: SA182 F91 + F92

Desuperheater: Parcol LVM 3-4122

HYDRAULIC CONTROL SYSTEM

Parcol 1-5700 Pressure Reducing and Desuperheating Stations can be supplied equipped with Hydraulic Actuators and complete Hydraulic Control System (**HCS**).

Three standard HCS configurations are available:

Advanced system composed by:

- 1 Hydraulic Power Unit (HPU) with oil pumps, level and pressure switches, accumulator for pump switchover and Motor Control Cabinet (MCC) for pumps drive and protection;
- 1 Hydraulic Control Panel (HCP) for each valve including solenoid valves for emergency actions and proportional valve for valve positioning;
- 1 Electric Control Panel (ECC) including PLC and relays for HPU and valves management;
- 1 Hydraulic Cylinder for each valve including position transmitter in case of control valves and limit swtiches.

Intermediate system composed by:

- 1 Hydraulic Power Unit (HPU) with oil pumps, level and pressure switches, accumulator for pump switchover and Motor Control Cabinet (MCC) for pumps drive / protection;
- 1 Hydraulic Control Panel (HCP) for each by-pass line (Pressure Reducing Control Valve, Desuperheating Control Valve and Desuperheating Isolation Valve) including solenoid valves for emergency actions and proportional valves for valve positioning;
- 1 Electric Control Panel (ECC) including PLC and relays for HPU management and digital cards for valves positioning;
- 1 Hydraulic Cylinder for each valve including position transmitter in case of control valves and limit swtiches.

Basic system composed by:

- 1 Hydraulic Power Unit (HPU) managed by DCS, with oil pumps, level and pressure switches, accumulator for pump switchover including solenoid valves for valve fast actions and electric switchboxes for valves management;
- 1 Hydraulic Cylinder for each valve including solenoid valves for emergency actions, closed loop proportional valve and position transmitter in case of control valves and limit switches.

For all systems safety function is ensured also on power failure condition thanks to hydraulic accumulators. Please refer to Hydraulic Control Systems bulletins for further information.

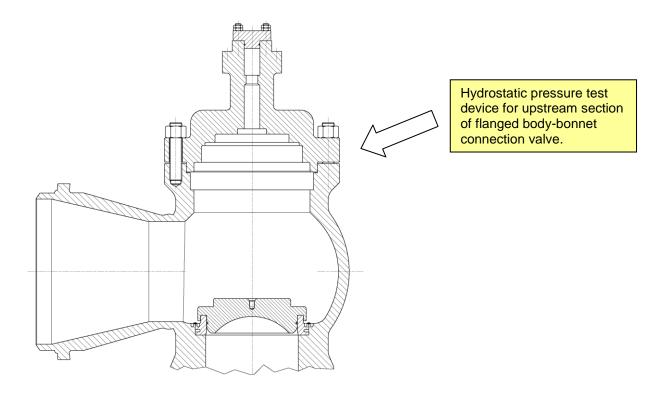


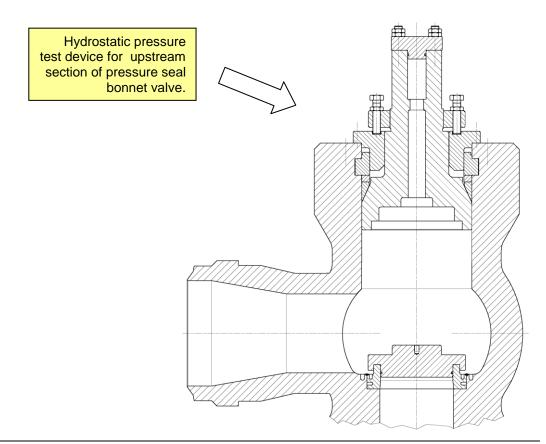
Parcol 1-5700 Pressure Reduction and Desuperheating Stations (PRDS) with desuperheating water control valves for HP bypass service, equipped with Hydraulic Actuators and complete Hydraulic Control System (HCS).

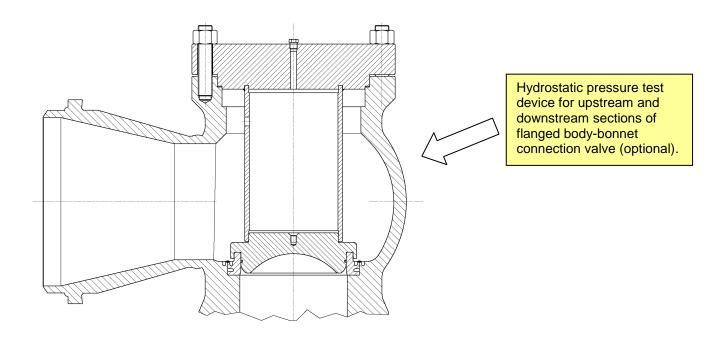
HYDROSTATIC PRESSURE TEST DEVICES

For valves with different upstream-downstream design conditions, upstream section can be hydrostatically tested up to 250 bar without any special device by closing valve plug.

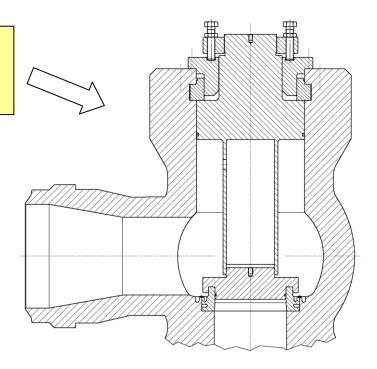
For higher test pressures or when downstream section must be tested separately from upstream section, pressure test devices can be supplied.







Hydrostatic pressure test device for upstream and downstream sections of pressure seal bonnet connection valve (optional).

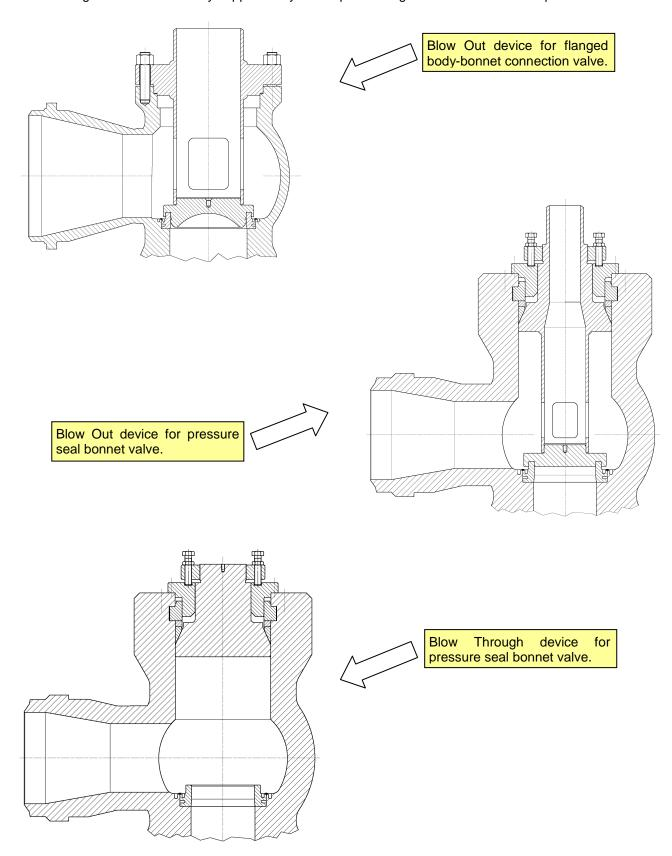


BLOWING DEVICES

Valve seat of 1-5700 PRDS is self-protected by the micro-drilled cage, however line cleaning before valve operation is strongly recommended to avoid trim clogging and internal parts damage.

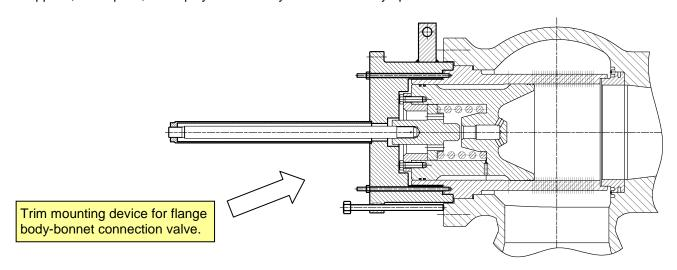
Blowing devices, typically with "blow out" function, can be supplied on request to perform line cleaning before put valves in service.

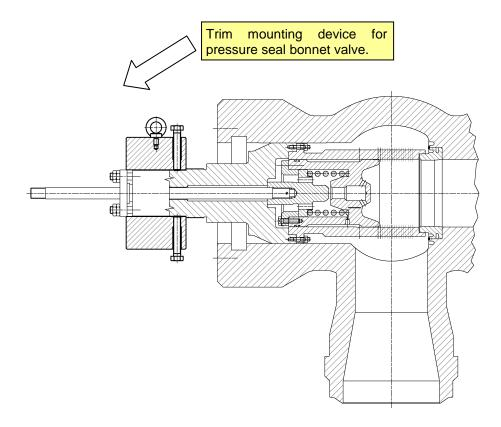
Blow through devices are usually supplied only when quick change seat and silencer are provided.



SPECIAL MAINTENANCE TOOLS

1-5700 PRDS are often installed with horizontal actuator axis. For such a installation special tools can be supplied, on request, to simplify disassembly and re-assembly operations.



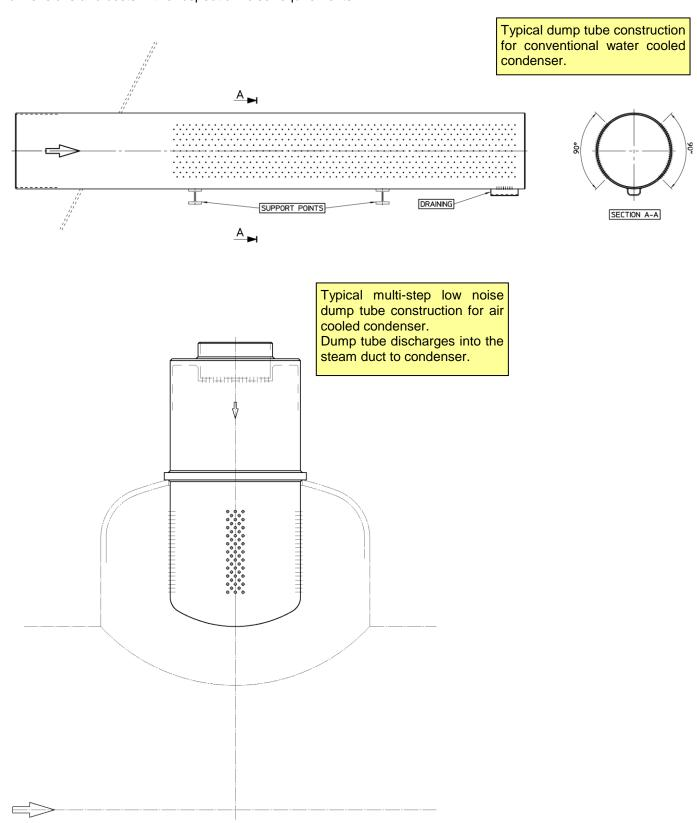


DTC - DUMP TUBES TO CONDENSER

Dump tube are usually installed in by-pass systems to condenser downstream PRDS to produce suitable backpressure in order to reduce outlet valve and piping diameter optimizing global cost of installation.

In addition dump tubes optimize PRDS performances through last steam expansion that produce complete evaporation of residual injected desuperheating water improving homogeneus distribution of temperature inside steam condenser or into steam duct to air cooled condenser.

Dump tubes are specially designed to fully comply with specific application requirements in order to minimize dimensions and costs in the respect of noise requirements.





MP bypass, Dump Tube to air cooled condenser

Inlet connection: DN 36"Steam duct connection: 4500 mm

Body material: CrMo steel

1-4470 Series - High Temperature High Pressure Control Valves

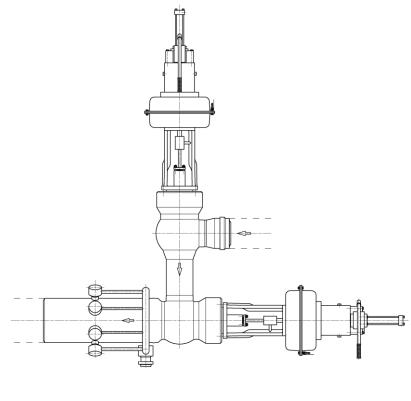
Parcol 1-4470 Series control valves are designed and manufactured simlary to PRDS 1-5700 pressure reducing valves except for desuperheating system not provided (for further infromation see 1-4470 HTHP bulletin).

STEAM BYPASS STOP VALVE SERVICE

When compact piping layout is required, Parcol 1-4473 (without silencer), flow to close pilot balanced plug control valves, can be supplied with Stop Valve function installed immediately upstream 1-5700 PRDS.

Flow capacities Cv - gpm

Port		body	stroke	Cv
inc.	mm	mm	mm	gpm
2"	65.5	73	45	160
3"	83.5	93	60	270
4"	95.5	106	60	335
5"	112.5	124	76	475
6"	127.5	140	100	625
7"	146.5	162	100	790
8"	162.5	178	120	990
9"	186.5	206	120	1 250
10"	216.5	238	150	1 730
12"	244.5	270	150	2 160
13"	266.5	294	200	2 690
14"	294.5	324	200	3 200
15"	324.5	358	250	3 980
16"	344.5	380	250	4 430
17"	364.5	400	300	5 000
18"	390.5	430	400	5 900
19"	416.5	460	400	6 600
20"	443.5	485	400	7 500
22"	484.0	535	400	8 800
24"	524.5	575	400	10 300



Differential pressure limit x_T : 0.72

Parcol 1-4473 Stop Valve combined with 1-5700 PRDS for On-Off Service.

	_	
A	_	



PARCOL S.p.A. Via Isonzo, 2 – 20010 CANEGRATE (MI) – ITALY Telephone: +39 0331 413 111 – Fax: +39 0331 404 215 E-mail: sales@parcol.com – http://www.parcol.com